by grants from the National Institutes of Health and the National Science Foundation.

E. J. Corey,* David J. Beames Department of Chemistry, Harvard University Cambridge, Massachusetts 02138 Received June 22, 1973

N-Alkoxybenzenesulfinamides. Evidence for an Alkylation Reaction

Sir:

We wish to report on some unusual chemical properties of the N-alkoxybenzenesulfinamides (1). The nature of their reactions is strongly dependent upon the substituent, R', on nitrogen. If R' is hydrogen, a novel $N \rightarrow S$ alkoxy group migration readily occurs. When R' is alkyl, a facile fragmentation of the sulfinylnitrogen bond occurs. On the other hand, little reaction is evident at elevated temperatures when nitrogen has an acyl substituent.



The N-unsubstituted alkoxysulfinamides (1, R' = H) are particularly noteworthy because they represent a new class of alkylating agents. Our results indicate that the alkylating properties result from rearrangement of 1 (R' = H) to an O-alkylsulfonimidate intermediate 2, which is structurally analogous to the sulfonate ester alkylating agents.¹

The synthesis of some N-alkoxyalkanesulfinamides has been reported by Zinner and Ritter,² but very little information concerning their chemical properties was provided. We have synthesized a variety of previously unknown N-alkoxybenzenesulfinamides (1)³ from the appropriate sulfinyl chlorides and alkoxyamines in recrystallized yields ranging from 30–70% (Table I).

N-Methoxybenzenesulfinamide (1a) was observed to rearrange to *N*-methylbenzenesulfonamide (30%) on standing neat at room temperature for about 2 weeks.⁴ A complicated mixture of other products such as benzenesulfonamide, ammonium benzenesulfinate, ammonium benzenesulfonate, phenyl disulfide, and phenyl benzenethiolsulfonate were also obtained. Decomposition of 1a in an alcohol results in the formation of benzenesulfonamide and alkylation of the alcohol to give an ether. These results suggest that 1a rearranges to a sulfonimidate ester intermediate (2a), which in turn alkylates itself (perhaps intermolecularly) or alkylates the alcohol (Scheme I).

To establish the scope and pursue the mechanism of

(1) (a) G. C. Barrett in "Organic Compounds of Sulfur, Selenium, and Tellurium," Vol. 1; D. H. Reid, Ed., The Chemical Society, Burlington House, London, 1970, pp 95-97; (b) J. A. Montgomery, T. P. Johnston, and Y. F. Shealy in "Medicinal Chemistry," 3rd ed, Part I, A. Burger, Ed., Wiley-Interscience, New York, N. Y., 1970, p 668.

(2) G. Zinner and W. Ritter, Arch. Pharm. (Weinheim), 296, 681 (1963).

(3) Satisfactory elemental analyses were obtained for all of the compounds or for their sulfonamide oxidation products; ir and nmr spectra were consistent with their proposed structures.

(4) T. J. Maricich, Abstracts, 157th National Meeting of the American Chemical Society, Minneapolis, Minnesota, April 1969, ORGN-122.



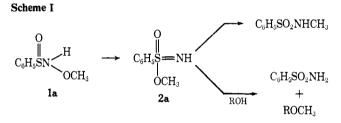
R'

n

Table I. N-Alkoxybenzenesulfinamides, p-XC₆H₄SN

				OR			
Compd %							
no.	Х	R	R′	yield	Mp, °C		
1a	Н	CH3	Н	20-40	48-51		
1b	Н	$C_6H_5CH_2$	н	45	91-92		
1c	CH₃	$C_6H_5CH_2$	н	71	71-72		
1d	Cl	CH₃	н	50	117-118		
1e	Cl	$C_6H_5CH_2$	н	38	116-117		
1f	NO_2	CH₃	Н	28	126-127		
1g	NO_2	C ₆ H ₅ CH ₂	Н	65	137-138		
1ĥ	Н	CH₃	CH ₃	94	Liquid⁴		
1 i	Н	C_2H_5	C₂H₅	97	Liquida		
1j	NO_2	CH₃	CH₃	64	62-63		
1k	Cl	CH_3	CH ₃	50	35-39		
		o					
4 a	$R^{\prime\prime} = CH_3$	$\int \int \int d^{\dagger}$	NOR"	40	122-123		
4b	$R^{\prime\prime} = CH_2C_6H_5$			20	110-111		
		ö					

^a Decomposes on attempted vacuum distillation.



the alkylation reaction, we investigated the reactions of 1 with different alcohols. *N*-Benzyloxybenzenesulfinamides 1c, 1e, and 1g were completely converted on heating at 50° in dry methanol for 48 hr to benzenesulfonamides, benzyl methyl ether, and benzyl alcohol (Table II). Reaction of 1a with benzyl alcohol at the

Table II

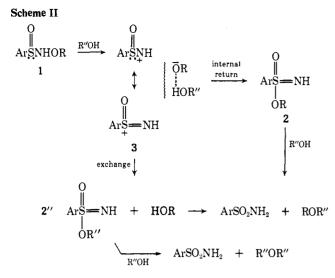
	X =	CH ₃		eld ^a NO ₂
$\begin{array}{c} O \\ \parallel \\ p-XC_6H_4SNHOCH_2C_6H_5 \xrightarrow{50^\circ, 48 \text{ hr}} \\ \hline CH_{0}OH \end{array}$		65 20 52	26	10

^a Average of duplicate runs.

same temperature also gave benzyl methyl ether. Reaction of 1c with water in dioxane at 50° gave benzyl alcohol. But more significantly, reaction of 1c with 1-butanol gave the alkylated cross-product dibutyl ether.

The mechanism (Scheme II) suggested by these results involves a dissociative rearrangement process from 1 to 2, whereby the migrating alkoxy group can exchange with the alcohol solvent. The sulfonimidate intermediates (2 and 2'') then alkylate the solvent. A delocalized nitrenium ion⁵ intermediate (3), which is stabilized by the nonbonded sulfinyl electron pair, is

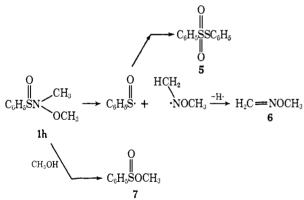
(5) For a recent review of nitrenium ion chemistry, see P. G. Gassman, Accounts Chem. Res., 3, 26 (1970). 5832



proposed. Failure of the cyclic N-acyl derivative 4b to rearrange after refluxing in o-dichlorobenzene for 20 hr supports this proposition, since the nitrenium ion from 4b would be destabilized by the N-acyl group.⁶ A reaction does occur between 4b and methanol, resulting in simple esterification to a ring-opened methyl sulfinate.

The N-alkylbenzenesulfinamide 1h decomposed on heating in toluene at 50° for 48 hr to give primarily phenyl benzenethiolsulfonate (5, 50%), some phenyl disulfide, and the volatile O-methylformaldoxime (6). Compounds 1i, 1j, and 1k decomposed similarly. These products can be explained by homolytic cleavage of the S-N bond followed by coupling of the benzenesulfinyl radicals⁷ and loss of a hydrogen atom from the methoxymethylamine radical (Scheme III). The addi-

Scheme III



tional stabilization of the amine radical by the N-methyl group is apparently sufficient to divert the $N \rightarrow S$ rearrangement reaction. The N-alkyl sulfinamide 1h is simply esterified to methyl benzenesulfinate (7, 35%) on reaction with methanol. Some fragmentation also occurs, but no rearrangement to sulfonamide is observed.

The rearrangement of 1 ($\mathbf{R'} = \mathbf{H}$) to 2 is unprecedented. It is the first reported case or a migration of an alkoxy group (or any other group) from nitrogen to

(6) A referee has noted the possibility that the rearrangement may occur by a base-catalyzed α -elimination mechanism involving a sulfinylnitrene. We observed that small amounts (<5%) of formic acid, tricthylamine, or potassium hydroxide added to 1c in methanol had little effect on the outcome. These results are neither conclusive for nor against the nitrenium ion or nitrene mechanism.

(7) R. M. Topping and N. Kharasch, J. Org. Chem., 27, 4353 (1962).

adjacent sulfur. The closest analogy (and a poor one) is the $O \rightarrow S 1,2$ alkyl shift of the sulfinate \rightarrow sulfone rearrangement.⁸ The isomerization reaction leading to N-methylbenzenesulfonamide and the alkylation of alcohols are typical reactions of alkyl sulfonimidate esters.9 Our results represent a novel route to the alkyl sulfonimidate intermediates and may provide unusual alkylating properties, especially as potential carcinostatic agents.^{1b}

Acknowledgment. This investigation was supported in part by Public Health Service Research Grant No. CA-13201 from the National Cancer Institute.

(8) A. H. Wragg, J. S. McFadyen, and T. S. Stevens, J. Chem. Soc., 3603 (1958); D. Darwish and E. A. Preston, Tetrahedron Lett., 113 (1964).

(9) Alkyl sulfonimidates are known, but are unstable under our reaction conditions: E. S. Levchenko and L. N. Markovskii, J. Org. Chem. USSR, 3, 1439 (1967); C. R. Johnson and E. U. Jonsson, J. Amer. Chem. Soc., 92, 3815 (1970).

(10) National Science Foundation Undergraduate Research Participant, 1970.

Tom J. Maricich,* Richard A. Jourdenais, Thomas A. Albright¹⁰ Department of Chemistry, North Dakota State University Fargo, North Dakota 58102 Received May 11, 1973

Reaction of 3-Cyclohexenyl Radical with Nucleophiles¹

Sir:

A number of studies have been reported which point rather clearly to the ability of radicals to unite with nucleophiles to form radical ion intermediates.²⁻⁵ Most such adducts are uniquely structured to impart stability to the radical ion. These include nitroarenes,² nitroaliphatics,3 and, most recently, relatively simply substituted benzenes.⁴ The mechanistic rationale which best accommodates all the facts,^{2a} and for which the designation SRN1 has been proposed, ^{4b} is as follows

$$e^{-} + ArX \longrightarrow ArX \cdot^{-} \longrightarrow Ar \cdot + X^{-}$$

$$\downarrow^{NH_{2}^{-}}$$

$$ArX \cdot^{-} + ArNH_{2} \longleftarrow ArNH_{2} \cdot^{-}$$

We now present results of a study of the 3-cyclohexenyl radical which suggest that stability in the radical ion intermediate may not be a requirement and that the coupling of radicals with nucleophiles may be a general reaction. 3-Cyclohexenyl radical was generated from cyclohexene, either by irradiation in the presence of benzophenone and the nucleophile (tert-butyl alcohol solvent) or by irradiation of a solution con-

(1) This research was supported by the National Science Foundation. (2) (a) N. Kornblum, R. E. Michel, and R. C. Kerber, J. Amer. *Chem. Soc.*, 88, 5660, 5662 (1966), and earlier papers cited therein; (b) N. Kornblum, T. M. Davies, G. W. Earl, N. L. Holy, R. C. Kerber, M. T. Musser, and D. H. Snow, *ibid.*, **89**, 725 (1967); (c) N. Kornblum, T. M. Davies, G. W. Earl, G. S. Greene, N. L. Holy, R. C. Kerber, J. W. Manthey, M. T. Musser, and D. H. Snow, *ibid.*, **89**, 5714 (1967); (d) N. Kornblum and F. W. Stuchal, *ibid.*, **92**, 1804 (1970); (e) N. Kornblum, R. T. Swiger, G. W. Earl, H. W. Pinnick, and F. W. Stuchal, ibid., 92, 5513 (1970); (f) M. Barreau and M. Julia, Tetrahedron Lett., 1537 (1973).

(3) G. A. Russell and W. C. Danen, J. Amer. Chem. Soc., 88, 5663 (1966); G. A. Russell, R. K. Norris, and E. J. Panek, ibid., 93. 5839 (1971).

(4) (a) J. F. Bunnett and C. C. Wamser, *ibid.*, **89**, 6712 (1967); (b) J. K. Kim and J. F. Bunnett, *ibid.*, **92**, 7464 (1970); (c) R. A. Rossi and J. F. Bunnett, *ibid.*, **94**, 683 (1972); (d) R. A. Rossi and J. F. Bunnett,

J. Org. Chem., 37, 3570 (1972).

(5) J. G. Lawless and M. D. Hawley, J. Electroanal. Chem., 21, 365 (1969); D. E. Bartak, W. C. Danen, and M. D. Hawley, J. Org. Chem., 35, 1206 (1970).